

- COTTON
- COCUDAKL
- KAPAS

Kedia Stock & Commodities Research Pvt. Ltd.





Cotton Complex

Commodity	Expiry	Open	High	Low	Close	% Change
COTTONCANDY	30-Nov-23	57620.00	57620.00	57120.00	57300.00	-1.14
COTTONCANDY	31-Jan-24	57700.00	58260.00	57600.00	57640.00	-0.72
COCUDAKL	20-Dec-23	2,905.00	2,919.00	2,863.00	2,876.00	-0.86
COCUDAKL	19-Jan-24	2,839.00	2,853.00	2,804.00	2,819.00	-0.70
KAPAS	30-Apr-24	1,583.00	1,595.00	1,577.00	1,580.00	-0.57

International Rates

Commodity	Price	Open	High	Low	% Chg
US COTTON	75.15	75.00	75.30	74.98	0.35
ZCE COTTON	15600.00	15520.00	15740.00	15520.00	-0.67
ZCE COTTON YARN	22150.00	22150.00	22150.00	22150.00	-0.32
USDINR	83.27	83.31	83.26	83.30	0.01


Cottoncandy experienced a -1.14% decrease, settling at 57300, largely due to concerns about demand from China, the top consumer, as the harvest season progressed. India's anticipated 7.5% decline in cotton production for 2023/24, primarily influenced by reduced planted area and weather impacts from El Nino, has led to estimates of increased imports. The USDA's October WASDE report highlighted reduced U.S. cotton production to 12.8 million bales in 2023/24, citing lower yields in Texas. Brazil is predicted to exceed U.S. cotton production for the first time, potentially overtaking U.S. cotton exports, marking a significant shift in the cotton market dynamics. Australian cotton exports to China surged in August, showcasing a significant volume not seen since July 2014, signaling improved trade relations between the countries. The Cotton Association of India adjusted its 2022-23 crop production estimate to 31.8 million bales, differing from the government's estimates and prior industry projections. Additionally, India foresees production between 330-340 lakh bales in the 2023-2024 cotton season. In the market, there was fresh selling observed, with a 3.09% rise in open interest and a price drop of -660 rupees. Support levels are identified at 57080, possibly testing 56850, while resistance is expected at 57580, potentially leading to prices testing 57850 if surpassed.

Disclaimer: http://bit.ly/2ziDavw

kediaadvisory.com











Spot Rates

Commodity	Location	Price	% Chg
29 mm Cotton	राजकोट	27,015.70	-0.39
29 mm Cotton	कादी	27,010.70	0

Open Interest Snapshot

Commodity	Expiry	% Change	% Oi Change	Oi Status
COTTONCANDY	30-Nov-23	-1.14	3.09	Fresh Selling

Technical Chart



BUY COTTONCANDY NOV @ 57000 SL 56700 TGT 57400-57600. MCX

Trading Levels


Commodity	Expiry	Close	R2	R1	PP	\$1	\$2
COTTONCANDY	30-Nov-23	57300.00	57850.00	57580.00	57350.00	57080.00	56850.00
COTTONCANDY	31-Jan-24	57640.00	58490.00	58060.00	57830.00	57400.00	57170.00

Disclaimer: http://bit.ly/2ziDavw













Spot Rates

Commodity	Location	Price	% Chg
Cotton Seed Oilcake	आकोला	2,689.55	-1.37
Cotton Seed Oilcake	कादी	2,688.65	-2.35

Open Interest Snapshot

Commodity	Expiry	% Change	% Oi Change	Oi Status
COCUDAKL	20-Dec-23	-0.86	-3.25	Long Liquidation
COCUDAKL	19-Jan-24	-0.70	1.59	Fresh Selling

Technical Chart



SELL COCUDAKL DEC @ 2910 SL 2960 TGT 2840-2800. NCDEX


Trading Levels


Commodity	Expiry	Close	R2	R1	PP	\$1	\$2
COCUDAKL	20-Dec-23	2,876.00	2942.00	2886.00	2886.00	2853.00	2830.00
COCUDAKL	19-Jan-24	2,819.00	2874.00	2825.00	2825.00	2797.00	2776.00

Disclaimer: http://bit.ly/2ziDavw













Spot Rates

Commodity	Location	Price	% Chg
Kapas	राजकोट	1,432.75	-0.49
Kapas	कादी	1,434.35	-0.11

Open Interest Snapshot

Commodity	Expiry	% Change	% Oi Change	Oi Status
KAPAS	30-Apr-24	-0.57	5.00	Fresh Selling

Technical Chart



BUY KAPAS APR @ 1570 SL 1555 TGT 1590-1610. NCDEX

Trading Levels

Commodity	Expiry	Close	R2	R1	PP	\$1	S 2
KAPAS	30-Apr-24	1,580.00	1602.00	1591.00	1584.00	1573.00	1566.00

Disclaimer: http://bit.ly/2ziDavw

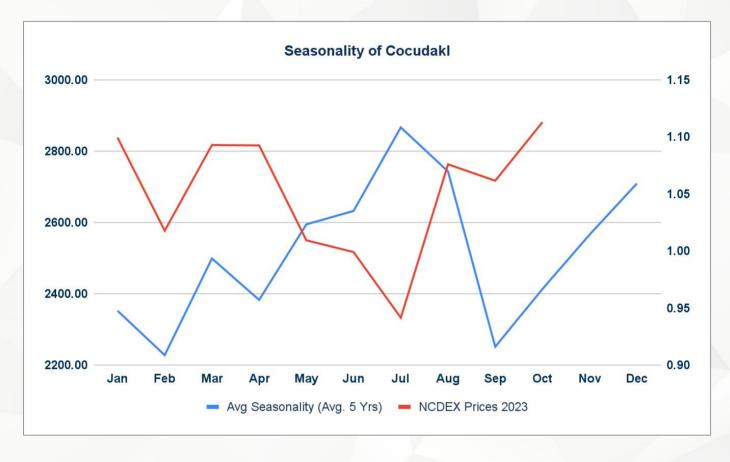














Disclaimer: http://bit.ly/2ziDavw











This Report is prepared and distributed by Kedia Stocks & Commodities Research Pvt Ltd. Our SEBI REGISTRATION NUMBER - INH000006156. for information purposes only. The recommendations, if any, made herein are expressions of views and/or opinions and should not be deemed or construed to be neither advice for the purpose of purchase or sale through KSCRPL nor any solicitation or offering of any investment /trading opportunity. These information/opinions/ views are not meant to serve as a professional investment guide for the readers. No action is solicited based upon the information provided herein. Recipients of this Report should rely on information/data arising out of their own investigations. Readers are advised to seek independent professional advice and arrive at an informed trading/investment decision before executing any trades or making any investments. This Report has been prepared on the basis of publicly available information, internally developed data and other sources believed by KSCRPL to be reliable. KSCRPL or its directors, employees, affiliates or representatives do not assume any responsibility for or warrant the accuracy, completeness, adequacy and reliability of such information/opinions/ views. While due care has been taken to ensure that the disclosures and opinions given are fair and reasonable, none of the directors, employees, affiliates or representatives of KSCRPL shall be liable for any direct, indirect, special, incidental, consequential, punitive or exemplary damages, including lost profits arising in any way whatsoever from the information/opinions/views contained in this Report. The possession, circulation and/or distribution of this Report may be restricted or regulated in certain jurisdictions by appropriate laws. No action has been or will be taken by KSCRPL in any jurisdiction (other than India), where any action for such purpose (s) is required. Accordingly, this Report shall not be possessed, circulated and/ or distributed in any such country or jurisdiction unless such action is in compliance with all applicable laws and regulations of such country or jurisdiction. KSCRPL requires such a recipient to inform himself about and to observe any restrictions at his own expense, without any liability to KSCRPL. Any dispute arising out of this Report shall be subject to the exclusive jurisdiction of the Courts in India.



KEDIA STOCKS & COMMODITIES RESEARCH PVT LTD

Mumbai, India

SEBI REGISTRATION NUMBER - INHO00006156

For more details, please contact: +91 93234 06035 / 96195 51022

Email: info@kediaadvisory.com

Regd.Off.: 1, 2, 3 & 4, 1st Floor, Tulip Bldg, Flower Valley Complex, Khadakpada Circle, Kalyan-(W), Mumbai-421301